CALIFORNIA
DEBT AND
INVESTMENT
ADVISORY
COMMISSION

SOURCES AND USES OF DATA: A SHIFTING BASIS FOR THE MUNICIPAL MARKET

Facilitator: Jennifer Johnston, Vice President/Research Analyst

Panel:

Jeff Curie, President, Bitvore Corp.

Barbara Voute', Director, Market Practices, MSRB

Richard Ciccorone, President/CDI, Merritt Research Services

Ted Price, Co-founder and CEO, GovInvest, Inc.

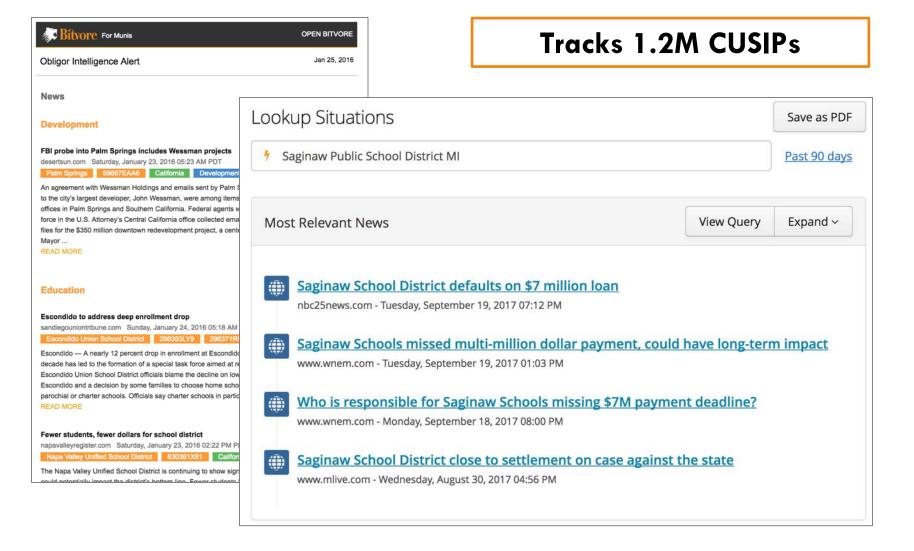
CALIFORNIA
DEBT AND
INVESTMENT
ADVISORY
COMMISSION

BITVORE IN MUNICIPAL CREDIT ANALYSIS

JEFF CURIE PRESIDENT BITVORE CORP.

Continuous Monitoring of Muni Obligors

If You Don't Know, You Can't Act



Early Warning System



- ▶ Proactive holdings surveillance
- ► Linked to CUSIPs, Tickers
- ► Concise, read in minutes
- ▶ 3-year history research
- ► 80,000 Sources, incl. EMMA

Pay Research Teams

- Hire a team of Googlers
- Forward spreadsheets

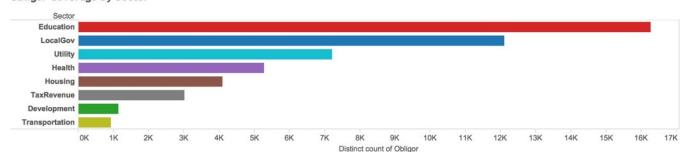
Every Person for Themselves

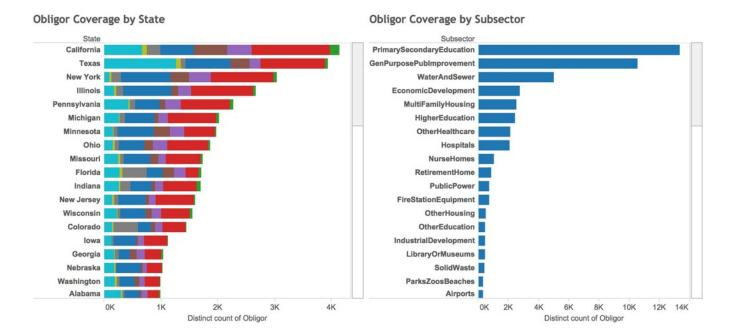
- ▶ Dredge the Internet
- Newspapers, Debtwire, Google, Factiva, Rating Agencies, EMMA

Evolution of Continuous Monitoring

Al for Muni Credit Support







Examples of 308 Material Events Monitored

Accreditation Changes

Aid Cuts

Audits

Bankruptcy

Bond Sale

Budget Action

Cargo Levels

Certificate Of Need

City Capital Spend Approval

Corruption

Debt Issuance

Debt Restructure

Default

Deficit

Downsizing

Economic Forecast

Economic Incentive

Emergency Loan

Employment

Transparent Local Dynamics



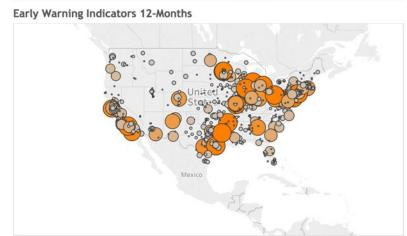
Municipal Debt Early Warning Indicators: U.S. Education

District and University Coverage

13,351

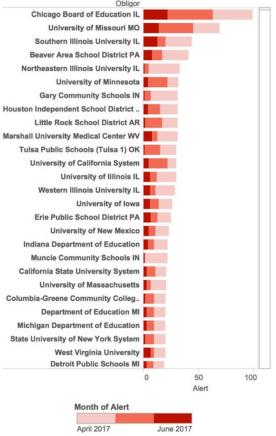
Most Volatile Education Obligors in Period





Q2 2017 Analysis Period

Most Volatile in Period of Analysis



Non-duplicate, negative news alerts per obligor reported by Bitvore

Learn More

Sign up to the free Muni Daily Brief at Bitvore.com

□ Contact:

Mike Heberle

1.949.212.9230

mheberle@bitvore.com

CALIFORNIA
DEBT AND
INVESTMENT
ADVISORY
COMMISSION

EMMA AND MUNICIPAL MARKET DATA

Barbara Voute'

Director, Market Practices
Municipal Securities Rulemaking Board



EMMA®'s Role in the Municipal Market

- Promote transparency for the \$3.8 trillion
 municipal securities market
- Ensure information about virtually all municipal bonds is:
 - Accessible
 - Centralized
 - Public





Security-Specific Information

Official Disclosures

- Official Statements
- Advance Refunding Documents
- Event Notices
- Financial Disclosures
- □ 529 Plan Disclosures
- Municipal Asset-BackedSecurities Disclosure
- Political ContributionDisclosures

Real-Time and Market Data

- Trade Prices and Yields
- Interest Rate Resets for Municipal Variable Rate Securities
- Credit EnhancementDocuments for VariableRate Securities
- Credit Ratings



Evolving EMMA



Yield Curves and Indices

View daily and historical yield curves and indices from third-party providers.



New Issue Calendar

View a list of issues scheduled to come to market, integrated with final pricing scales



Economic Calendar

View upcoming economic reports and events

- Providing market-wide data and tools to support understanding of market trends
- Improvements to navigation and presentation of information



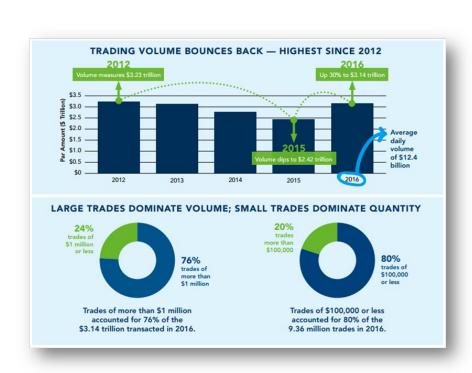
EMMA Guiding Principles

- Promote fair municipal security transactions and support investment and issuance decisions by making comprehensive pricing and disclosure information readily available at no cost;
- Facilitate efficient access to and submission of municipal market data, disclosures and information through an interface that is intuitive and dynamic;
- Prioritize potential enhancements based on the public interest, cost, benefit, and size of target audience; and
- Ensure that data storage and delivery are reliable and secure without sacrificing availability.



Optimizing Market Data

- Conducting a comprehensive analysis of relevant market data
 - Disclosure documents
 - Trade data
 - Third-party data(e.g., credit ratings)
- Maximizing availability, utility and quality





CALIFORNIA
DEBT AND
INVESTMENT
ADVISORY
COMMISSION

MERRITT RESEARCH SERVICES AMERICA'S OLDEST MUNICIPAL CREDIT DATABASE

VIA CREDITSCOPE

PRESIDENT & CEO NOVEMBER 3, 2017

Providing municipal credit data analysis solutions since 1986

History

- First municipal bond credit analysis data and software package available to industry introduced as The Merritt
 System in 1986 by Van Kampen Merritt/Xerox Financial
- Joined with Investortools' CreditScope in 1996 to advance software capabilities and create portfolio solution with Perform
- Spun off from Van Kampen/Morgan Stanley to become an independent company as Merritt Research Services LLC in 2001

Basic Concept

- Designed as a new issue and surveillance credit screening and productivity tool
 - Collected and consistently fielded data
 - Sourced directly from obligors, official repositories and other sources
 - Over 10,000 data fields
 - Reputation for high quality data
 - Features: quick access to credit fundamentals, peer group comparisons, statistical modeling and rankings, surveillance report repository
 - Credit sectors released in stages beginning with hospitals and now 13 standard and 17 custom credit sectors
 - Encompassing approximately:
 - 10,000+ full data obligors
 - 59,000+ supplemental credits
 - 338,000+ linked issues

Sample of A City Report



			CONTROLO				Tr. 1	G 111.G	0 11:0	TT' 1 D 1	D 0 1 0
estortools 😑	Credit	C	GNIS County	N	COD	D 1.4	Fiscal	CreditScope	CreditScope	High Burden	Days Cash Ge
rites 🛊	Name	State		Moody	S&P	Population	Year End	Rank	City Barometer	Taxpayer Risk	on Hand[20]
	Alhambra	CA	Los Angeles				06/30/2016	53.07	6	54.34	
lit Scan	Buena Park	CA	Orange		A A 1		06/30/2016	88.85	0	88.43	-
e Scan	Alameda	CA	Alameda		AA+		06/30/2016	67.89	2	20.82	
•	Milpitas	CA	Santa Clara				06/30/2016	86.35	8	25.91	
ading Center ension Report for G olding Portfolio Printo	San Ramon	CA	Contra Costa		AA+	,	06/30/2016	87.84	4	68.15	
	Apple Valley	CA	San Bernardin			,	06/30/2016	49.63	3	83.00	
	Lynwood	CA	Los Angeles				06/30/2016	21.26	2	52.03	
pic i ortiolio Surv	Rancho Cordov		Sacramento	~=			06/30/2016	91.14	8	56.32	
	Pittsburg	CA	Comme Com	CE	A+	*	06/30/2016	62.30	2	43.45	
City Veerly Depoie	Camarillo	CA	Ventura			*	06/30/2016	94.58	8	85.17	
City Pension Analy	Yuba City	CA	Sutter				06/30/2016	36.15	0	77.91	
y r ension i rian Arian	Palo Alto	CA	Santa Clara	Aaa	AAA	,	06/30/2016	81.44	6	48.63	
	Santa Cruz	CA	Santa Cruz		AA+	,	06/30/2016	37.77	7	31.94	
	Madera	CA	Madera			,	06/30/2016	55.90	-4	85.79	
	Pico Rivera	CA	Los Angeles			*	06/30/2016	67.49	6	70.74	1
	Encinitas	CA	San Diego			,	06/30/2016	81.10	-2	69.00	
	Lake Elsinore	CA	Riverside			,	06/30/2016	52.19	-4	62.49	
	Rocklin	CA	Placer	***			06/30/2016	76.52	9	79.84	
	Petaluma	CA	Sonoma			,	06/30/2016	69.71	-3	51.37	
	La Mesa	CA	•	Aa2		59,876	06/30/2016	66.07	7	63.15	2
	San Rafael	CA	Marin		AA-	59,123	06/30/2016	61.29	3	18.51	
	Huntington Par	CA	Los Angeles		BBB	59,088	06/30/2016	14.79	7	29.92	
	Brentwood	CA	Contra Costa	Aa3	CE	58,767	06/30/2016	87.23	3	77.86	2
	Arcadia	CA	Los Angeles		AAA	58,071	06/30/2016	76.04	2	25.53	
	Fountain Valley	CA	Orange		AA+	56,750	06/30/2016	69.98	-7	49.39	-
	Novato	CA	Marin	Aa2	AA+	55,486	06/30/2016	93.83	4	31.24	2
erform FPC-II	Paramount	CA	Los Angeles			55,100	06/30/2016	68.36	3	68.58	